

BEAUTY AND SPACE



Welcome to our latest collection

LochAnna epitomises stylish and practical design and we are proud to showcase our latest ideas and inspirations to guide you on your kitchen journey and deliver a practical and beautiful space to meet your needs.

Storage, colour and material finish are important to give your new kitchen personality, and your LochAnna Studio will help to make these dreams a reality.

Our Kitchen Collections 6-9

With 549 different options across 24 different door ranges, we can satisfy all tastes and budgets. Our colour matching service allows you to select your kitchen in a shade to suit your taste.

Highlights 10 - 13

The latest innovation and designs being launched in this brochure. All carefully built to deliver you a truly individual kitchen.

Discover the Possibilities & Lifestyle Larders 14 - 17

Focusing on tall storage, there are lots of options to make the most of precious space.

Browse Our Kitchen Collections 18 - 169

Peruse our 24 different kitchen styles in detail. From classic to sleek modern and everything in between, including a huge selection of handles to stamp your mark on your dream kitchen.

For an ultra-contemporary look explore FORM, our European style true handleless collection.

Finishing Touches 170 - 185

Accessories to help to create a functional space, plus our eco-friendly range of splashbacks to add richness and a splash of colour to your kitchen.

Our Cabinets 186 - 187

We give lots of thought to what goes on behind the door - our cabinets have been designed with installers in mind and are made from the best quality materials.

Our Door Selector 188 - 195

To help you choose your perfect style and shade.



Our commitment to sustainability...



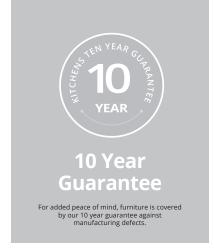
At LochAnna Kitchens, we are continually looking for ways to limit our impact on the environment and reduce our carbon footprint.

- Our doors and cabinets are sourced from FSC (Forestry Stewardship Council) accredited suppliers.
- We reuse or recycle the majority of our waste packaging and pallet wood and our cardboard is sourced from FSC accredited mills.
- Our entire delivery fleet has been upgraded to the most modern and eco-friendly models to reduce emissions.

- Our OceanIX Handles are made from recycled fishing nets.
- Our Eco Splashbacks are made from 93% quarry stone waste with no heat used in manufacture, resulting in virtually no carbon footprint in their production.
- Our oak dovetail drawer factory is FSC accredited and works with the One Tree Planted initiative. For each order, they plant a tree as part of global efforts to help with reforestation.










Kitchen Collections

To help with your selection we've grouped each door design into families



Hutton - NEWA solid timber inframe effect door in a choice of 33 standard colours or painted in a colour of your choice.



Strato - NEW
An oak veneered slab door available in 39 standard finishes or colour matched to your chosen shade.



Rowan - NEW

Rowan features square and concave beading around the inside of the frame for a completely unique look. Available in 33 standard painted colours or custom painted to the hue of your choice.



Ainsdale - NEW
In a choice of eight finishes, Ainsdale is a solid wood-effect shaker which is both affordable and beautiful.



Kirkham - NEW
A solid timber-effect beaded shaker available in seven on-trend finishes.

6 7



44 - 49 Tavole

A unique Italian-made planked effect wood veneer door, available in seven colour choices



Thistleton 64 - 69

With a beautiful slim frame, Thistleton looks equally at home in a modern design as in a more traditional setting



82 - 87 Clarkwell

A versatile solid hardwood shaker door offered in 33 tasteful finishes, or choose to personalise using our colour match service



Grained 102 - 107

Cross modern and traditional borders with 12 beautiful tones in a grained timber effect finish. Stunning and affordable



Durham

50 - 57

A luxurious solid timber true in-frame door, available in 33 carefully chosen colours or our colour match service



Washington

A velvet smooth painted shaker, choose from 33 exciting finishes or create your own using our colour match service



Georgian

In a selection of 33 finishes, a charismatic and charming hardwood kitchen with a beaded frame. Customise using our colour match



Opaco

Subtle and uncluttered contemporary painted effect shaker in nine matt finishes



Faversham

58 - 63

With an integrated handle, this stylish real timber shaker door is available in our palette of 33 colours or our colour match service



Elswick

70 - 75

88 - 95

108 - 111

76-81

A rich solid timber parrow framed shaker door. Choose from our palette of 33 colours or use our colour match service for a bespoke



Brompton

96 - 101

A beautiful silky smooth five-piece shaker door with a narrow frame, available in six natural



Eterna

112 - 117

If you're passionate about sustainability, then Eterna is made for you. Manufactured from 100% recycled wood



Mala

118 - 123

The best in Italian manufacturing – a superior quality painted door available in six gloss and



Euro

Contemporary and chic in five matt finishes makes this affordable collection a winner



Profile Gloss & Matt 130 - 137

Ultra smooth handleless in six popular gloss finishes and 33 stunning matt painted colours, plus our colour match service

HANDLELESS KITCHENS



Manufactured and painted in Italy – in a luxurious mix of six gloss and ten matt finishes



158 - 161

Elswick 162 - 165

An uncomplicated solid timber narrow framed shaker door with a veneered centre panel. Available in 33 finishes or customise with our colour match service



Strato

true customisation

A classic Italian wood veneered flat door available in 33 painted colours and six stains, plus our colour match service for

166 - 169

9

Eterna

100% recycled wood

A slab door available in eight striking

finishes, Eterna is manufactured from

Highlights

Five new kitchen collections



Rowan brings a new dimension to the traditional shaker, with stunning beading detailing. Available in 33 colours or painted to the hue of your choice using our colour match service.

See the full collection on page 30 - 35.



02

If you love inframe kitchens but are working to a budget, Hutton is perfect for you. A solid timber mock inframe door with a bead around the shaker frame.

Choose from our paint palette of 33 colours or pick your own shade using our colour match service.

Go to page 18 - 25 to see the full collection.



03

An oak veneer slab door with beautiful horizontal grain, Strato can be designed for a more traditional look or even Scandi style for those who love the bright and airy feel.

Available in 33 painted colours or six striking natural stains.

See more on page 26 - 29.



04

Ainsdale is a simple yet beautiful woodeffect shaker door with a narrow frame. Achieve the look of a real timber kitchen without having to stretch your budget.

With a wide range of accessories, including a working mantle, you can create a stunning yet affordable kitchen.

See page 36 - 39 for the full collection.

05

Like Ainsdale, Kirkham is an ideal budget-friendly alternative to a solid timber door. The beaded shaker traditional style door is available in seven colour choices.

> To see the full collection, go to page 40 - 43.



Storage solutions to enhance your home...



06

Our Laundry Stacker Larder is the perfect solution to hide away your washer and dryer.

The specially designed cabinet is easily assembled on site, removing the need for your installer to fabricate a housing and saving you time and money.

The built-in pull out shelf locks into position to hold your laundry basket securely.




Make use of awkward corners with our over counter corner units.

With options to house a single oven, compact appliance or just a storage cupboard, you can make the most of every inch of space in your kitchen.

Available in standard height and extra tall.






Make the most important meal of the day even better with our breakfast dresser.

With space for a built-in microwave, this beautiful and functional cupboard sits on the worktop and combines storage with a working area that can be hidden away when

Discover the difference with Blum hinges

Your new LochAnna kitchen will include Blum soft close hinges as standard. Renowned for their superior quality and longevity, Blum offers a lifetime guarantee for your peace of mind.

You can also upgrade your drawers to Blum Legrabox in the stunning Carbon Black colour. See page 174 for more.





Beautiful designs, practical storage

Pull out storage that not only makes life more convenient but looks stunning too.

We have partnered with Vauth-Sagel, who have been manufacturing quality pull out solutions for more than 60 years and pride themselves on their innovation, design and quality.



BUTLER'S PANTRY Our ever-popular Butler's Pantry includes space for a built-in microwave. Featured here are our new and improved spice racks.

DISCOVER THE POSSIBILITIES

Interesting and practical storage solutions can make all the difference in your kitchen. LochAnna's innovative range of storage options are designed to allow you to hide away clutter and create your dream kitchen that works for you every day.



PULL OUT DRAWER LARDER
A stylish and practical pull out larder unit using our solid Oak Dovetail drawers.





CORNER LARDER

Our diagonal corner larder makes even better use of space and is now also available in extra tall height as shown here.

VAUTH-SAGEL TAL GATE LARDER PULL OUT

Simplify access to your essentials with our Vauth-Sagel pull-out wirework. Enjoy the convenience of soft-close functionality as standard, coupled with precision engineering for your peace of mind.

LIFESTYLE LARDER

Our Lifestyle Larders have been developed to reflect how you actually use your kitchen, offering affordable and accessible storage solutions.

The five styles are available in our six cabinet finishes. Feel free to mix and match your internal shelf and divider colour with the outer cabinet colour to create your own individual style.

The larders are also now available in extra tall to match our 900mm tall wall cabinets. All of our Lifestyle Larders have solid 18mm back panels to allow you to hang hooks and make full use of the space.



1000mm Cleaning & Utility Larder

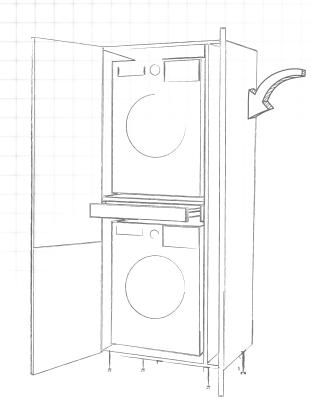
Outer cabinet: Grey Linen Inner shelves & dividers: Anthracite Linen



1000mm Combi Larder

Outer cabinet: Oak Inner shelves & dividers: Stone Grey Shown with two optional extra cubes in Oak & Stone Grey

800mm Laundry Stacker Larder in Extra Tall Cabinet: Oak

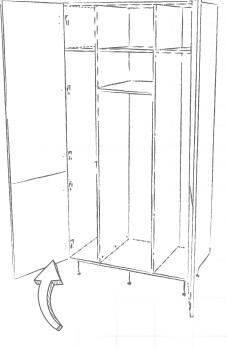


800mm Laundry Stacker Larder

The perfect solution to hide away your washer and dryer. The specially designed cabinet is easily assembled on site, removing the need for your installer to fabricate a housing and saving you time and money.

The built-in pull out shelf uses Blum runners and locks into position to hold your laundry basket securely.

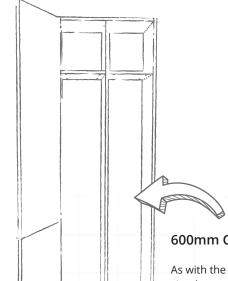




1000mm Cleaning & Utility Larder

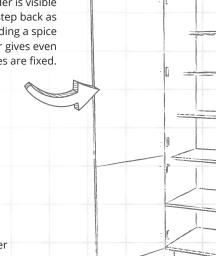
The ideal space to house your larger cleaning and laundry essentials. The shelves at the top are the perfect place to put your detergents and smaller appliances, whilst the tall storage can be used for ironing boards, mops and other taller items. The tall space will accept an ironing board up to 1600mm in height when folded.

There is the option to purchase four further loose shelves to change the use of the unit again.



600mm Easy Access Larder

Everything stored in this larder is visible and accessible as the shelves step back as they get higher in the unit. Adding a spice rack on the back of the door gives even more storage. All shelves are fixed.



600mm Cleaning & Utility Larder

As with the 1000mm wide version, this larder allows for simple storage of ironing boards and vacuum cleaners. The space will allow for ironing boards up to 1600mm high and 250mm wide when folded and a vacuum cleaner up to 295mm wide.

1



Another exquisite solid hardwood door joins the LochAnna family. Hutton, with its inframe effect, offers the timeless elegance of an inframe kitchen at a more budget-friendly price.

Incorporating skirting plinths and under cornice enhances the grandeur of the kitchen, contributing to a stunning overall design.









Hutton Breeze - The Hutton door features exquisite detailing that creates a stunning inframe effect.



Hutton dresser in Indigo.







Strato is a new addition to LochAnna, having been a standout in the FORM true handleless family for the past few years.

Customers can choose Strato for their entire kitchen or opt for accent units to complement other hardwood woodgrains.

Strato offers the unique opportunity to incorporate stained finishes into their kitchen design.







Strato Heather Green & Pale Oak

The rich dark green is beautifully complemented by the fresh touch of the natural Pale Oak stain on the island.

Handles: H1033 Satin Brass Slim Square D Handle.



The Pale Oak stained finish perfectly achieves the Scandi look.

Handles: H1077 Black Knurled D Handle and H1076 Black Knurled Knob.



Introducing the Rowan Collection: a beautiful solid hardwood modern narrow shaker door with square bead detailing.

This new addition to our brochure arrives just in time for homeowners seeking a classic door with a modern twist. Rowan offers a range of accessories, allowing you to design something truly original.

Enhance your space by painting some or all of your cabinets in the colour of your choice using our colour match service.







Rowan Steel Grey

When space permits, boot rooms are increasingly coveted by homeowners. Here, Rowan is showcased in the new Steel Grey shade, accentuated with Strato back panels.

Handles: H1104 Brushed Satin Brass D Handle with Back Plate and H1103 Knob with Back Plate.



The distinctive Rowan door features square and concave beading around the inside of the frame for a completely unique look.



35

34



A stunning slim framed woodgrain effect shaker kitchen, available in eight desirable finishes.

Offering a more budget-friendly alternative to solid timber kitchens, Ainsdale also comes with a range of accessories, enabling you to craft a beautiful, feature-rich kitchen.

Functional mantles with working cupboards provide convenient storage for culinary essentials near your cooker, while curved end posts add a softer touch to your furniture's aesthetic.

The simplicity of Ainsdale allows it to be styled just as effectively in modern designs as in traditional settings.





Ainsdale Chalk and Indigo

A working mantle includes cupboard space to store all your cooking essentials, whilst the Indigo Blue Eco Slabstone Splashback ties the colour scheme together beautifully.

Tangent cornice and pelmet bridge the gap between modern and traditional perfectly. Handles: H1030 Antique Bronze Cup Handle, H1031 Antique Bronze Knob.



Ainsdale Light Grey. The full height doors on the blind corner larder are a beautiful feature usually only seen in more expensive kitchens.





The distinctive beading detail inside Kirkham's shaker frame truly distinguishes it, adding a classic touch to this woodgrain effect door. With seven on-trend finishes available, Kirkham offers the opportunity to create an exquisite design at a fraction of the cost of a real wood shaker door.

To further enhance your design, beautiful trims and accessories are available. Feature end posts can create a framed effect, skirting plinths add a touch of opulence, while tongue and groove panels evoke the charm of a country kitchen.







Kirkham Taupe & Forest

The natural hue of Taupe works perfectly with the rich green of Forest. Glass dressers have been used to create a stunning display sideboard.

Handles: H1079 Brushed Nickel Knurled Bar Handle, H1078 Brushed Nickel Knurled Knob.



Kirkham Forest. A beautiful display unit has been created using 500mm glass dressers sat on top of drawerline base units.

Tavole

Bring a touch of farmhouse chic to your kitchen with our unique Italian-made wood veneer door. With a gorgeous planked finish, Tavole oozes rustic charm.

The seven colour choices in this range can be combined to stunning effect, whilst the standalone island and sideboard units help to create a totally bespoke feel in your finished kitchen.

Note: Tavole is no longer available with the inset handles - choose your handles from our wide selection on pages 138 -145.

Tavole is manufactured with a wood veneer made from European oak, which is stained to your desired colour as chosen above. The stain is designed to allow the natural characteristics of the wood to emerge and being a natural product, the oak will have variations of grain structure and shade. The images in this brochure are representative of the finished look of your kitchen, however we recommend that you examine a physical sample before making your final choice. These can be obtained via your retailer.



Select your colour from our palette on page 188.







Durham

A true in-frame door, Durham brings a touch of luxury to the kitchen. This Italian made, solid timber door and frame with beautiful beading detailing on the inner door takes the traditional kitchen look to the highest level.

The finishing touches in Durham will make all the difference. The canopy is a lovely, ornate housing for an extractor, whilst the bi-fold dresser unit brings a touch of opulence.







Durham Soft Black

Solid Oak Dovetail drawers bring a touch of luxury and elevate the kitchen. Furnish with our bespoke solid oak cutlery inserts.

Handles: H1022 Chrome Cup Handle, H1025 Chrome Round Knob & Back Plate.







Faversham

A striking blend of classic shaker and contemporary handleless styles, Faversham will elevate your kitchen to another level. This solid timber door with integrated handle has a beautiful woodgrain finish and narrow shaker frame.









Thistleton

With a beautiful slim frame, Thistleton looks equally at home in a modern design as in a more traditional setting.

The painted finish is smooth and silky to the touch, yet durable enough to cope with life in a modern kitchen.

A range of accessories, including modern stepped plinth, pilasters and shelf brackets, help to elevate your kitchen design to something truly memorable.







Thistleton Stone and Thicket

The rich Thicket green colour is the perfect contrast to Stone in this design. Beautiful beaded panelling creates a feature at the back of the breakfast bar and is used in the back of the glass wall units to really tie the design together. Our gorgeous new dark brushed brass ribbed handles complete the look.

Handles: H1085 Dark Brushed Brass Ribbed Eclipse Handle, H1084 Dark Brushed Brass Knob.



Thistleton Heather Green

Feature plinth has been used to create a shaker effect on the end panel of this gorgeous island, along with modular pilasters and the stunning modern skirting plinth. Thistleton is so rich in features, with a bit of design flair you can create a truly unique kitchen.



Washington

A traditional painted shaker kitchen that delivers understated luxury. Soft and smooth to the touch yet durable and hardy to stand up to everyday life.

Accessorising this kitchen with mantle shelves or wine and plate racks creates a traditional room, or include square end posts for a more modern influence.









Washington Stone & Colour Matched Cinder

Washington Porcelain & Dust Grey

Washington Porcelain and Dust Grey with glass wall units, plate racks and the mantle shelf. Also featured is our Eco Slabstone Splashback in Herringbone Porcelain Cream.



Bridging units have been used to create extra height and additional storage above the larders, whilst the blind corner larder makes superb use of space.



Made to Measure



Elswick is a fresh take on the classic shaker door. With a simple narrow shaker frame, this solid timber door can be styled to achieve a more modern or a timeless traditional look through the careful choosing of accessories.



Select from our carefully curated palette of 33 beautiful colours or use our colour match service to create a kitchen as individual as you are. See page 192 - 193 for full range.









Elswick Sapphire

Maximise your available space by creating a 700mm wide bespoke washer and dryer stack. Fabricated on site using painted panels to match the door, this is the perfect way to keep your laundry appliances hidden away.

Made to Measure

Clarkwell

A refined solid hardwood shaker. The Clarkwell Collection is a much sought-after style suited to classic and modern homes. The natural woodgrain comes alive as the finishing process takes place.

Choosing from our rich palette of finishes, or selecting a shade of your choice using our colour match service, you will have a kitchen of distinction.



Select from our carefully curated palette of 33 beautiful colours or use our colour match service to create a kitchen as individual as you are. See page 192 - 193 for full range.









Georgian

A solid timber shaker with a subtle beaded detail in a choice of 33 painted finishes.

The Georgian Collection is very special - the beading detail really sets it apart from the crowd.

Our colour matching service will allow you to design your kitchen in a shade you've been yearning for. With our extensive choice of handles in lots of styles and finishes, your kitchen will be truly unique.



Select from our carefully curated palette of 33 beautiful colours or use our colour match service to create a kitchen as individual as you are. See page 192 - 193 for full range.







Georgian Ivory - The ever-popular Ivory, shown here with a working mantle and paired with our H962 copper angular handle.



Georgian Light Grey – the beaded shaker design with a stunning grain.



Georgian Stone & Ivory

The richness of Stone and the natural beauty of lvory produce a charming statement.





Brompton

A beautiful silky smooth five-piece shaker door with a narrow frame. Brompton brings elegance and simplicity to the kitchen with a smooth, easy clean finish available in six natural shades that work perfectly together.

Mix the colours across your kitchen to create a space that's truly your own. Enrich your kitchen design even further with our range of accessories including curved end posts, pilasters, and a working mantle.











Get creative with your kitchen design to make it work for the whole family – why not create a dog bath area in the utility room for easier cleaning after those muddy walks!





Beautiful and practical woodgrain effect shaker kitchens. With 12 luxurious colours and a light oak effect, the Grained Collection is a stunning and attainable alternative to painted timber kitchens.

The colour palette is designed to work in harmony, so you can mix colours across your kitchen units to reflect your own style.

Add richness to your kitchen design with the curved end posts, or use bi-fold units and contemporary handles to achieve a more modern finish.











feature

Glass cabinets offer a smart solution for featuring your display items.



feature

Curved end post offers a distinguishing feature.



feature

Curved doors available in all colours in the Grained Collection.



Made to Measure

Opaco

A simple and smooth classic shaker-style kitchen. Available in ten on-trend colours, Opaco offers a matt smooth painted effect shaker.

Dress your kitchen traditionally with cup and knob handles, or add a contemporary twist using simple bar handles. Whichever you choose, you've got a timeless kitchen to be enjoyed for years to come.

A clean matt shaker with no lines or grooves. A classic, timeless choice.







Opaco **Mussel**

The smooth lines of Opaco with a natural wood effect worktop.

Handles: H146 Satin Nickel Handle.










If you're passionate about sustainability, then Eterna is made for you. Manufactured from 100% recycled wood, the Eterna ethos centres on protecting the natural environment and saving trees, recovering and recycling wood to create beautiful and unique decors.

Eterna finishes are designed to be impactful – from rustic and natural woodgrains to eye-catching marble effects. Create a statement island by combining with another of our collections, such as Mala or even Profile.

If a sleek and minimalist design is preferred, Eterna is available in our FORM by LochAnna collection of true handleless kitchens.

Select your colour from our palette on page 188.










Italian styling at its very best. Using the finest paints and lacquers, Mala offers a robust ultra high gloss or matt finish in a series of 16 contemporary tones.

The latest colours create a crisp appearance, whilst curved units and designer accessories allow for a lavish design.

Create a stunning contrasting look by pairing Mala with Solutions shelving.











EuroMatt

Stylish and unassuming, a stunning modern kitchen. With a choice of five clean modern colours in matt finishes, the attraction of the Euro Collection speaks for itself.

A clean and practical kitchen that is contemporary and easy to live with.

Mix shades, add your choice of worktops, splashbacks and handles to build your personalised kitchen.

Select your colour from our palette on page 189.



Euro Matt Graphite

Bold and beautiful, the Graphite works so well with Solutions Tobacco Oak splashback.

Handles: H264 Stainless Steel Arch End Handle.





Euro **Matt Mussel**

Modern and practical - Matt Mussel combined with the arch ended handle H264 makes this a strong design statement.

Euro Matt Dove Grey

The beautiful and smooth Euro Matt Dove Grey. Shown here with Solutions Tobacco Oak splashback.

Handles: H264 Stainless Steel Arch End Handle.



Profile Gloss

A contemporary handleless door representing the very best in Italian styling. Using precision painting and lacquering techniques, the Profile Collection offers a choice of six super gloss finishes to help you create your dream kitchen.

Choose from the latest colours and finishes and enhance your design with curved units and appealing accessories.



Profile Gloss White

External corner post with a matching channel to provide a linear continental touch.

Select your colour from our palette on page 189.



Profile Matt

COLLECTION


A contemporary handleless door representing the very best in Italian styling. The beauty and simplicity of the Profile handleless super-smooth matt painted door, available in our full paint palette to give you even more variety.



Select from our carefully curated palette of 33 beautiful colours or use our colour match service to create a kitchen as individual as you are. See page 192 - 193 for full range.







Handles

Doors and drawer fronts are not pre-drilled for handles, allowing you to choose alternative designs to those featured in the range photographs.







H1070 Short Rear Fix Handle Matt Black

180mm Long x 18mm High 160mm Centres | 40mm Depth

H1071 Long Rear Fix Handle Matt Black

275mm Long x 18mm High 256mm Centres | 40mm Depth

H1072 Short Rear Fix Handle

Brushed Gold 180mm Long x 18mm High 160mm Centres | 40mm Depth

H1073 Long Rear Fix Handle

Brushed Gold 275mm Long x 18mm High 256mm Centres | 40mm Depth









H1007 Long Rear Fix Handle

Chrome 200mm Long x 10mm High 160mm Centres | 15mm Depth

H1003 Long Front Fix Handle

Chrome 275mm Long x 18mm High 256mm Centres | 40mm Depth

H941 Square D Handle

Chrome 200mm Long x 10mm Thick 160/192mm Centres | 30mm Projection

H947 Square D Handle

Chrome 205mm Long x 25mm Thick 160/192mm Centres | 30mm Projection









H933 Tapered Base D Handle

Satin Nickel 170mm Long x 22mm Thick 160mm Centres | 30mm Projection

H003 Bevelled Strap Handle

Satin Nickel 152mm Long x 24mm Thick 128mm Centres | 25mm Projection



H931 Curved Strap Handle

Satin Nickel 177mm Long x 27mm Thick 160mm Centres | 37mm Projection



H932 Slim Curved Strap Handle

Satin Nickel 206mm Long x 15mm Thick 192mm Centres | 24mm Projection









H918 Rounded D Handle

Satin Nickel 150mm Long x 20mm Thick 128mm Centres | 28mm Projection



180mm Long x 20mm Thick 160mm Centres | 35mm Projection

H1018 Tapered Strap Handle Stainless Steel

200mm Long x 17mm Thick 160mm Centres | 29mm Projection



H1019 Tapered Strap Handle Black Chrome

200mm Long x 17mm Thick 160mm Centres | 29mm Projection

Handles

Doors and drawer fronts are not pre-drilled for handles, allowing you to choose alternative designs to those featured in the range photographs.















H1011 Curved End D Handle

Brushed Nickel 200mm Long x 16mm Thick 192mm Centres | 25mm Projection



200mm Long x 16mm Thick 192mm Centres | 25mm Projection



Copper 200mm Long x 16mm Thick 192mm Centres | 25mm Projection



192mm Centres | 25mm Projection

H1038 Flared D Handle Chocolate 169mm Long x 26mm Thick 160mm Centres | 27mm Projection H1039 Flared D Handle

Graphite 169mm Long x 26mm Thick 160mm Centres | 27mm Projection H1040 Flared D Handle

Copper 169mm Long x 26mm Thick 160mm Centres | 27mm Projection H1033 Slim Square D Handle Satin Brass 186mm Long x 9mm Thick

160mm Centres | 27mm Projection

















H1076 Knurled Knob

Matt Black 25mm Diameter 26mm Projection



Matt Black 152mm Long x 12mm Thick 128mm Centres | 34mm Projection



Brushed Nickel 25mm Diameter 26mm Projection



Brushed Nickel 152mm Long x 12mm Thick 128mm Centres | 34mm Projection



Matt Black OceanIX Recycled Plastic 138mm Long x 10mm Thick 128mm Centres | 32mm Projection

H1075 Round Knob

Matt Black OceanIX Recycled Plastic 43mm Diameter 24mm Projection

H962 Angular Strap Handle

Brushed Copper 200mm Long x 18mm Thick 160mm Centres | 30mm Projection H363 Cross Detail D Handle

Pewter Effect 140mm Long x 18mm Thick 128mm Centres | 28mm Projection

















H1065 Knurled Bar Handle

Stainless Steel 220mm Long x 12mm Thick 160mm Centres | 32mm Projection



Rose Gold 220mm Long x 12mm Thick 160mm Centres | 32mm Projection H1067 Knurled Bar Handle

Matt Black 220mm Long x 12mm Thick 160mm Centres | 32mm Projection H820 Round Collared Bar Handle

Stainless Steel 165mm Long x 16mm Thick 128mm Centres | 30mm Projection



175mm Long x 19mm Thick 96mm Centres | 26mm Projection H942 Arched Strap Handle

Antique Effect 140mm Long x 26mm Thick 96mm Centres | 24mm Projection

H943 Cup Handle

Antique Effect 96mm Long x 30mm High 64mm Centres | 20mm Projection



H1009 Round Knob

Antique Effect 40mm Diameter 35mm Projection

















H917 Round Bar Handle

Stainless Steel 185mm Long x 16mm Thick 160mm Centres | 38mm Projection



200mm Long x 14mm Thick 160mm Centres | 34mm Projection



220mm Long x 12mm Thick 160mm Centres | 30mm Projection H318 Round Bar Handle Stainless Steel

236mm Long x 16mm Thick 177mm Centres | 36mm Projection



90mm Long x 42mm High 76mm Centres | 20mm Projection



25mm Diameter 30mm Projection H1080 Cup Handle Matt Black

90mm Long x 42mm High 76mm Centres | 20mm Projection



36mm Diameter

45mm Projection

Handles are for visual purposes only. Please see each description for sizes.

Handles are for visual purposes only. Please see each description for sizes.

Handles

Doors and drawer fronts are not pre-drilled for handles, allowing you to choose alternative designs to those featured in the range photographs.



H1108 Curved D Handle

Brushed Satin Nickel 147mm Long x 15mm Thick 128mm Centres | 28mm Projection



H1107 Square Knob

Brushed Satin Nickel 34mm Diameter 25mm Projection



H1106 Curved D Handle

American Bronze 147mm Long x 15mm Thick 128mm Centres | 28mm Projection



H1105 Square Knob

American Bronze 34mm Diameter 25mm Projection



H1051 Cup Handle

American Copper 104mm Long x 48mm High 64mm Centres | 30mm Projection



H1052 Knob American Copper 38mm Diameter

32mm Projection



H1049 Cup Handle Black Nickel 104mm Long x 48mm High

64mm Centres | 30mm Projection



H1050 Knob Black Nickel

38mm Diameter 32mm Projection



H1104 D Handle with back plate Brushed Satin Brass 170mm Long x 21mm Thick 128mm Centres | 38mm Projection



H1103 Knob with back plate Brushed Satin Brass 32mm Diameter | 32mm Projection

Backplate: 56mm long



H1102 D Handle with back plate

American Bronze 170mm Long x 21mm Thick 128mm Centres | 38mm Projection





H1101 Knob with back plate

American Bronze 32mm Diameter | 32mm Projection Backplate: 56mm long



H1045 Cup Handle

Brushed Copper 104mm Long x 48mm High 64mm Centres | 30mm Projection



H1046 Knob

Brushed Copper 38mm Diameter 32mm Projection



H1047 Cup Handle

Brushed Satin Brass 104mm Long x 48mm High 64mm Centres | 30mm Projection



H1048 Knob

Brushed Satin Brass 38mm Diameter 32mm Projection



H1098 Bar Handle

Matt Black 210mm Long x 19mm Thick 128mm Centres | 37mm Projection



H1097 T-Bar Knob Matt Black 82mm Long x 19mm Thick 37mm Projection



H1096 Bar Handle Polished Nickel 210mm Long x 19mm Thick 128mm Centres | 37mm Projection



H1095 T-Bar Knob

Polished Nickel 82mm Long x 19mm Thick 37mm Projection



H1057 Scalloped Cup Handle

Brushed Satin Nickel 155mm Long x 31mm High 128mm Centres | 29mm Projection



H1058 Round Scalloped Knob

Brushed Satin Nickel 40mm Diameter 37mm Projection



H1055 Scalloped Cup Handle

Black Nickel 155mm Long x 31mm High 128mm Centres | 29mm Projection



H1056 Scalloped Knob

Black Nickel Round 40mm Diameter 37mm Projection



H1100 Bar Handle

Dark Brushed Brass 210mm Long x 19mm Thick 128mm Centres | 37mm Projection

142



H1099 T-Bar Knob Dark Brushed Brass

82mm Long x 19mm Thick 37mm Projection



H1044 Cup Handle Satin Brass

97mm Long x 37mm High 64mm Centres / 24mm Projection



H1043 Round Knob

Satin Brass 40mm Diameter 35mm Projection



H1053 Scalloped Cup Handle

American Copper 155mm Long x 31mm High 128mm Centres | 29mm Projection



H1054 Scalloped Knob American Copper Round

40mm Diameter 37mm Projection



H1030 Cup Handle Antique Bronze

95mm Long x 30mm High 64mm Centres | 28mm Projection



H1031 Knob Antique Bronze 30mm Diameter

26mm Projection

Handles

Doors and drawer fronts are not pre-drilled for handles, allowing you to choose alternative designs to those featured in the range photographs.



H1082 Bar Handle (no back plate) Dark Brushed Brass 180mm Long x 20mm Thick 160mm Centres | 30mm Projection

H1082B Bar Handle (with back plate) 190mm Long x 25mm Thick

160mm Centres | 34mm Projection

H1087 Bar Handle (no back plate)

Brushed Satin Brass 180mm Long x 20mm Thick

160mm Centres | 30mm Projection

H1087B Bar Handle (with back plate)

Brushed Satin Brass

190mm Long x 25mm Thick

160mm Centres | 34mm Projection



H1083 Cup Handle Dark Brushed Brass 105mm Wide x 45mm High 64mm Centres | 24mm Projection



H1084 Knob (no back plate) Dark Brushed Brass 32mm Diameter | 29mm Projection

H1084B Knob (with back plate) 32mm Diameter | 33mm Projection Back Plate: 100mm Long x 25mm Wide

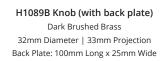


H1086 Smooth Eclipse Handle Dark Brushed Brass 80mm Wide x 40mm High 64mm Centres | 26mm Projection

H1085 Ribbed Eclipse Handle Dark Brushed Brass 80mm Wide x 40mm High 64mm Centres | 26mm Projection



H1089 Knob (no back plate) Brushed Satin Brass 32mm Diameter | 29mm Projection





H1091 Smooth Eclipse Handle Brushed Satin Brass 80mm Wide x 40mm High 64mm Centres | 26mm Projection

H1090 Ribbed Eclipse Handle Brushed Satin Brass 80mm Wide x 40mm High 64mm Centres | 26mm Projection



H1059 Bevelled D Handle

Brushed Satin Nickel

142mm Long x 14mm High

128mm Centres | 34mm Projection

H1020 Cup Handle

Chrome

130mm Long x 38mm High

64mm Centres | 28mm Projection

H1022 Cup Handle Chrome 104mm Long x 32mm High 64mm Centres | 23mm Projection

H1060 Bevelled Knob

Brushed Satin Nickel

34mm Long x 34mm High

23mm Projection



H1061 Bevelled D Handle

142mm Long x 14mm High

128mm Centres | 34mm Projection

H1025 Round Knob Chrome 59mm Long x 43mm High 38mm Projection



H1062 Bevelled Knob

Chrome

34mm Long x 34mm High

23mm Projection

H1027 Square Knob Chrome 59mm Long x 43mm High 38mm Projection



H1092 Bar Handle (no back plate) Matt Black 180mm Long x 20mm Thick 160mm Centres | 30mm Projection

H1092B Bar Handle (with back plate) 190mm Long x 25mm Thick 160mm Centres | 34mm Projection



H1088 Cup Handle

Brushed Satin Brass

105mm Wide x 45mm High

64mm Centres | 24mm Projection

H1093 Cup Handle Matt Black 105mm Wide x 45mm High 64mm Centres | 24mm Projection



H1094 Knob (no back plate) Matt Black 32mm Diameter | 29mm Projection

H1094B Knob (with back plate) 32mm Diameter | 33mm Projection Back Plate: 100mm Long x 25mm Wide



H1024 Cup Handle Black Satin 104mm Long x 32mm High 64mm Centres | 23mm Projection



H1026 Round Knob Black Satin 59mm Long x 43mm High 38mm Projection



H1028 Square Knob Black Satin 59mm Long x 43mm High 38mm Projection





HANDLELESS KITCHENS

Welcome

BUILT IN BRITAIN

FORM by LochAnna introduces a range of true handleless kitchens in a mix of beautiful styles and finishes. From high gloss lacquered to solid timber painted doors, FORM includes designs to suit a wide range of tastes, so you can create your dream kitchen that's as individual as you are.





CONTENTS

THE CABINET

LochAnna FORM cabinet 153

COLLECTIONS

Mala	154 - 157
Eterna	158 - 161
Elswick	162 - 165
Strato	166 - 169

DOOR SELECTOR

Mala & Eterna 194 Elswick & Strato 195



Note: Colours are as accurate as the printing process allows, we recommend that you examine a physical swatch or sample before making your final choice. These can be requested via your retailer.

WHY FORM? At LochAnna, we understand that the kitchen is the heart of your home and should be a space that the whole family can enjoy for years to come. We're passionate about kitchens and have created a collection that offers choice, style and quality. We have a nationwide network of retailers, where a design expert will guide you through the process of making your dream kitchen a reality.

Your Dream, Your Choice

Choosing the colours and finishes for your new kitchen can be daunting. Being brave with your colour combinations and mixing textures and materials can elevate your design to something truly unique. It's your kitchen, your choice, so don't be afraid to try something different – our showrooms have samples and swatches of our doors, worktops and even hinges that you can put together and see what works for you.

Mixing materials



Mix woodgrains with different metal finishes for a bold look.

Shades of blue



Combining blue and white will result in a clean, contrasting style.

A splash of colour




Use colour as a focal point against shades of grey and soften with a warm woodgrain.

Warm and welcoming



Rich and warm colours are offset with a marble style worktop finish.











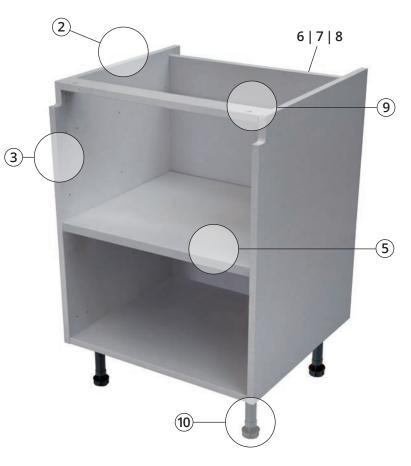


The Cabinet

In beautiful grey linen, LochAnna FORM cabinets are manufactured to the highest standards, and include many exclusive and valuable features.

Features

- 1: Complete with Salice inline hinges
- 2: In a subtle Grey Linen finish it's easy to match with any door or style
- 3: Panels are 1mm ABS edged for extra durability, 2mm on loose shelf
- 4: Excel drawers supplied as standard, Excel Plus drawers available as an upgrade
- 5: For added strength all loose shelves are 25mm. Extra wall shelves available if required
- 6: All base cabinets have removable 18mm solid back panels for extra durability, 8mm back panels in wall units, larders and appliance housings
- 7: Base back panels have two positions to help with the installation of wirework or rear pipework (35 65mm)
- 8: Each cabinet has two crossrails / brace bars for extra strength
- 9: Cam and dowel construction for rigidity, and flexibility to adapt on site
- 10: Fully adjustable heavy duty legs




10

Mala COLLECTION

Manufactured and painted in Italy, Mala brings together a mix of gloss and matt finishes in a series of contemporary tones. Using the finest paints and lacquers, Mala doors are designed to stand the test of time and look beautiful in your kitchen for years to come.

Create a truly exclusive design by combining Mala with another of our collections. For the contemporary look, our Strato woodgrain door provides a tactile contrast, whilst our Elswick shaker door helps achieve a stunning fusion of traditional and modern styles.









- 1: Mala Porcelain Gloss complemented by an Anthracite rail, contrasting 575mm high wall units in Strato Buff. Featuring minerva® Grey Crystal, natural worktops and the Industrial Breakfast Bar Support
- 2: Mala Graphite Gloss, accented with a Anodised Aluminium rail
- 3: Box Shelves, with Solutions Tobacco Oak panels
- 4: Reeded glass wall units, also available with smoked glass (available 500 and 600mm wide)



Made to Measure

10⁺%
RECYCLED

Eterna

Eterna could never be described as boring. Those daring enough can use the striking decors to create a truly unique and impactful kitchen design. Add in the fact that Eterna is manufactured from 100% recycled wood and you have a stunning kitchen with eco credentials.

For those who prefer just a hint of flamboyant design, Eterna can be used as an accent alongside a more simple door design, such as our Mala Italian painted door.











- 1: Chalet Light Walnut island, paired with Mala Matt Indigo and Anodised Aluminium rails
- 2: Ossido Grigio on the island contrasts beautifully with Strato Meadow
- 3: The Venato Marble bridging units create a beautiful focal point
- 4: Laguna Dark Oak island and Anodised Aluminium rails



Made to Measure

EISWICK

A solid timber narrow framed shaker door with a veneered centre panel, Elswick brings a richness to the kitchen. Available in 33 stunning finishes, from cool greys to daring blues and purples.

The uncomplicated style of the Elswick door positions it perfectly to sit alongside one of our more contemporary collections. We love it paired with our Mala door to bring texture and depth to the kitchen.



Select from our carefully curated palette of 33 beautiful colours or use our colour match service to create a kitchen as individual as you are. See page 195 for full range.









- 1: Elswick Graphite with the Anodised Aluminium rail system
- 2: Elswick Damson, with Anodised Aluminium rails
- 3: Elswick Graphite double drawers
- 4: minerva® Desert Rock with a Designer 1.5 Bowl Sink



Made to Measure

Strato

Our Strato collection elevates a flat slab door to something a bit special. With an oak veneer featuring a beautiful horizontal grain structure, Strato is available in 33 painted finishes or six natural stains.

Strato is made for the adventurous amongst us – mix the natural woodgrains with painted finishes, or even pair it with our Mala gloss doors to create a stunning contrast.



Select from our carefully curated palette of 33 beautiful colours or use our colour match service to create a kitchen as individual as you are. See page 195 for full range.

Note: Strato is manufactured with an oak veneer. Veneers are randomly selected and as a consequence, each door will be different in grain structure and can have variation in colour.









- 1: Strato Buff and Mala Matt Porcelain shown together with Anthracite rails and minerva® Grey Crystal worktops
- 2: The Industrial Breakfast Bar Support and a natural wood table top creating a perfect dining space
- 3: 575mm high wall units in Strato Buff
- 4: Strato Meadow Island with Anodised Aluminium rails



Space Saving Storage Solutions from Vauth-Sagel



Life can be more simple.

Why not add storage options to make access into your cabinets much easier?

Our range of Vauth-Sagel tall and base unit clever storage options save you bending and reaching into those hard-to-access places.

larder storage



TAL Larder Pull Out. Available in 300 & 400mm



TAL GATE Larder Pull Out. Available in 500 & 600mm



TAL GATE PRO Larder Pull Out. Available in 500 & 600mm

base unit storage



SUB Slim Base Pull Out - 150mm door



SUB Base Pull Out - 300mm door



corner unit storage



CORNERSTONE MAXX Pull Out for 1000mm Corner Base Unit. Available in 500 & 600mm door



COR FLEX Corner Pull Out for 900mm & 1000mm Corner Base Units. Available in 450, 500 & 600mm door

Drawer Storage & Accessories

With our new range of drawers and accessories, you can configure your storage exactly how you want it. From cutlery trays through to plate racks and pan storage, you'll find an option perfect for your needs.

excel drawer



LochAnna Excel drawer with 30kg load bearing (standard)

Blum legrabox



......

Blum Legrabox Carbon Black drawer with 40kg load bearing capacity (option)

Oak dovetail



LochAnna Solid Oak Dovetail drawer with 40kg load bearing capacity Blum Movento runners (option)

excel drawer options



Excel standard height internal drawer. Available in sizes



Excel pan height internal drawer. Available in 300mm, 500mm & 600mm wide. (Must be fitted with 155° hinges)




Excel Plus glass internal drawers. Available in 300-1000mm widths, standard and pan. (Must be fitted with 155° hinges)

excel drawer cutlery trays



Anthracite cutlery tray, fits Excel drawers. Available in 400mm-1000mm widths




Beech cutlery tray, engraved with LochAnna branding, fits Excel drawers.




Our beech cutlery trays and inserts feature beautiful LochAnna branding


We have introduced a selection of four beech inserts to fit into our 800, 900 & 1000mm wide anthracite cutlery trays. The 800mm trays have one space for an insert, the 900 & 1000mm have two spaces.

excel drawer beech cutlery tray inserts



Anthracite cutlery tray, shown with one beech insert







Spice tray insert

excel pan drawer accessories



Beech plate rack insert. Available in 600mm, 800mm, 900mm & 1000mm widths (Compatible with Excel pan



Beech pan & plate stacker insert. Available in 600mm, 800mm, 900mm & 1000mm widths (Compatible with Excel pan drawers only)



Chopping board insert

Excel pan drawer glass sides (Compatible with Excel pan

Note: our plastic accessories are not compatible with Durham.

Note: our plastic accessories are not compatible with Durham.



Blum Legrabox AMBIA-LINE drawer inserts

Organise the storage in your Blum Legrabox drawers perfectly with the AMBIA-LINE drawer insert kits. All kits are made up to suit the drawer widths specified – but you can mix and match components yourself from the range over the page. All of our Legrabox drawers come as standard with non-slip matting already fitted.

blum cutlery insert kits



Cutlery Tray for 400-600mm drawers



Cutlery Tray & Insert for 600-800mm drawers



Cutlery Tray & Insert for 800-1000mm drawers

blum utensil insert kits



Utensil Inserts for 400-600mm drawers



Utensil Inserts for 600-800mm drawers



Utensil Inserts for 800-1000mm drawers

blum pan drawer frame insert kits



Frame Insert Kit for 400-600mm pan drawers



Frame Insert Kit for 600-800mm pan drawers



Frame Insert Kit for 800-1000mm pan drawers

blum pan

blum cutlery drawer components



Cutlery Tray 300x450mm



Narrow Insert 100x450mm



Wide Insert 200x450mm



drawer components

Frame Kit 218x450mm





Knife Holder 200x450mm



Spice Holder 200x450mm

Foil & Film Dispenser 200x450mm



Cross Divider Kit 400-600mm drawers

oak dovetail drawers & accessories



Oak Dovetail Drawer



Oak Dovetail Internal Drawer



Solid Oak Dovetail drawer - bespoke cutlery insert available

175

Accessories

Our selection of carefully chosen accessories will transform your kitchen and help create a beautiful and functional space that works for the whole family.



Telescopic towel rail in aluminium effect



Glass Shelf - 500mm. Available in 4mm & 8mm thick glass



Soft close pull out baskets. Available in 500mm & 600mm



300 Eco bin (35L) 1 x 35L. Suits 300mm base unit



400 Eco bin (64L) 2 x 32L. Suits 400mm base unit



450 Eco bin (70L) 2 x 35L. Suits 450mm base unit



500 Eco bin (70L) 2 x 35L. Suits 500mm base unit



600 Eco bin (80L) 2 x 40L. Suits 600mm base unit



600 Eco bin (86L) 2 x 35L, 2 x 8L. Suits 600mm base unit




Blum Aventos HK-XS Door stay



Blum Aventos HK-S Door stay



breakfast bars and 720mm for dining height, this robust and stylish leg will offer a lasting design feature for a dining kitchen. Both are 700mm wide, fabricated from 25mm x 75mm box steel



Door Jointing Plates - available in two sizes: 43mm and 105mm ill



Soft close Blum hinge



Box Shelves: Available in 600mm & 900mm widths and can be joined to create interesting designs and storage solutions – use panels in matching or contrasting door colours to create the shelf bases. Available in Black



Modern glass doors: Beautiful reeded or smoked glass doors add a contemporary look to the kitchen.
Available in 500mm & 600mm widths. (Glass shelves must be purchased separately.)



Breakfast bar leg



Sink base liner, available to suit cabinets 500 -1000mm



Wicker Basket: Available as an optional extra, these hardwearing baskets can be fitted into any of our cabinets, but look especially good in the top central section of our Butler's Pantry. Measurements (mm) 195H x 220W x 220D

Lighting

One of the first things you'll need to consider when planning your new kitchen is the lighting, as wiring needs to be installed at the start of the project, before plastering, decorating and the fitting itself. It's an integral part of any scheme and this is your perfect opportunity to create the right ambience. Most lights are dimmable and available in either natural or warm white to suit the kitchen style and tone. Your designer will guide you on the extensive range available.



LED Tape Lighting

Our tape lighting and profiles create a contemporary long ribbon of lighting under and over cabinets



LED Under Cabinet Light

Our under cabinet lights are ideal for creating task lighting for everyday jobs such as food preparation. Available in natural or warm white, our cabinet lights are all dimmable and can be controlled with sensors



LED Drawer Light

The ideal solution to illuminate pan drawers, our drawer light works on a sensor when the drawer is opened and is angled to optimise the illumination of the inside of the drawer



LED Plinth Light

Plinth lights can be used to make a feature of your lighting. Leave plinth lights on when task lighting is switched off to create a relaxing ambience in the kitchen

This is just a small selection of lighting solutions available - ask for details









Eco Slabstone Splashbacks

Eco Slabstone is an eco-friendly engineered stone, made from 93% clean quarry stone waste, a commercial by-product of crushing stone for use in building and infrastructure projects. During the manufacturing process, no heat is required for the product to naturally cold cure, this gives Eco Slabstone unique eco credentials. Eco Slabstone not only upcycles stone waste, it also leaves virtually no carbon footprint in its manufacture. In 2012 Eco Slabstone was recognised for its unique eco credentials by Europe Innova.

Victorian







Yale Blue







Terracotta Orange

ECO SLABSTONE











Eco Friendly Kitchen Splashbacks Made in Wales



Handmade into a thin stone slab, they are decorated and finished with either a matt or gloss lacquer to create our unique eco-friendly splashbacks. This exciting range of splashbacks reflect a heritage of hand painting tiles gained over many years, applied to the 'Greenest' of materials.

The splashbacks are available in three sizes: 600x750mm, 900x750mm, 1000x750mm

Hares




Meadow - Steel Blue




Meadow - Sage Green




Star Flower - Buttermilk Cream




Star Flower - Pastel Blue



Canterbury - Baltic Blue



Canterbury - Charcoal Grey



Herringbone - Porcelain Cream





Indigo Blue





lade Green

181

minerva®

Imperceptible, seamless, solid joints. minerva® is designed to deliver the best possible aesthetic results



Breakfast bars, splashbacks and upstands:
Just some of the added attractions of choosing minerva®



Factory finished edges ready for fitting
All minerva® worksurfaces are supplied ready for installation with smooth factory finishing on exposed edges



Pre-fabricated sink solutions

Undermounted sink modules with factory applied drainer grooves saves time when it comes to preparation and installation

minerva® solid acrylic worksurfaces

Welcome to **minerva**®: the home of practical and solid kitchen worksurface material, manufactured using state-of-the-art technology. Delivering a luxurious appearance, cool pleasing touch and robust performance from its solid 25mm thick material, **minerva**® has the advantage of being the same colour throughout. Such is the enduring quality of **minerva**® that we guarantee its quality against manufacturing defects for ten years. There are 18 superb colours to choose from with a number of light options to suit darker kitchen door finishes.



minerva® Blue Venato®

Routine cleaning

minerva® Grey Storm®

minerva® does not require any specialist cleaning, simply wipe off with a damp cloth and soapy water. The worksurface should then be rinsed with clean water and wiped dry. Persistent marks can be removed by using a mild abrasive cleaner, but harsh scouring powders should be avoided. Unlike marble and granite, minerva® is non porous, hygienic and will resist most household chemicals including alcohol.

Heat

minerva® will withstand heat better than many alternative surface materials with boiling water and cooking splashes not being an issue. All hot pots, pans and other heat generating devices should always be placed on a trivet or worktop protector rods.

minerva® is supported by the FIRA Gold Award for product excellence and covered by a 10 year manufacturer's product guarantee.

Minor scratching

Kitchen utensils and unglazed crockery can sometimes cause scratches that will be more evident on darker colours. Use of a cutting board is essential though minor scratches can easily be removed using the abrasive pad and other items from the care kit.

décors due to the spread of the coloured chips.









Decorative Panels & Made to Measure Open Shelving

A range of accessory panels and made to measure open shelving in our Eterna and Solutions finishes. Offering you a natural contrast to modern door finishes, whether your kitchen choice is matt, gloss, cream, mussel, white or any of the shades of grey, you can include Solutions. Create open shelves and bespoke units that are seen in the most contemporary rooms to produce that finishing touch.



Use panels to create practical but fashionable shelving to complement your kitchen or living area. Shelving can be the answer to an unusual sized space or a challenging ceiling pitch



Splashbacks

An effective and modern alternative to tiles. Simple to install and you'll enjoy the benefit of Solutions for years to come



Open Shelving

A stunning open display adds a richness to a modern

Colour choices available











Solutions









Venato Marble





Natural Oak Tobacco Oak

Crafted, Robust Cabinets.

BUILT IN BRITAIN

The installer's choice, cabinets are engineered using only the finest materials.





REMOVABLE BACK PANEL IN BASE UNITS

A simple yet ideal way to aid installation and service access.









Sturdy soft close drawers in a choice of Excel Anthracite, Blum Legrabox in Carbon Black or Solid Oak Dovetail. With a range of stylish accessories, you can tailor your drawers to your storage requirements - see page 172 - 175 for full details. Our Excel drawer has a 30kg load bearing capacity, whilst the Blum Legrabox and Oak Dovetail both have 40kg capacity.

Colour Choices





PVC EDGED CABINET PANELS All panels are fully edged to protect against moisture penetration



ADJUSTABLE SERVICE VOID Offers flexibility when accommodating pipework 45/75mm



Creates a clean look inside the cabinet and offers a 15mm wiring void



ADJUSTABLE LEGS Protects against moisture ingress and ensures that your cabinets are perfectly level



ALL 18MM THICK HIGH DENSITY PANELS IN BASE CABINET No weak points - extra sturdy



Soft close Blum hinges boast a lifetime guarantee for your peace of mind

SOFT CLOSE DOORS AS STANDARD



MINIMAL HOLES IN SIDE PANELS For a clean, high-end appearance



Metal sides and solid bases and backs for durability and peace of mind



CABINETS AS STANDARD Ample storage and can fit a full sized 12 inch dinner plate



For our fantastic storage ideas and accessories PAGES 170 - 177



186 187

LochAnna Door Selector

All of our kitchens are carefully selected by drawing on our extensive experience of European kitchen fashions, married with British classic styles and quality. With 453 different on-trend choices, you can be sure of finding something that will transform your home and enhance your life for years to come.

Tavole Collection*















Eterna Collection*



OSSIDO GRIGIO



OSSIDO MARRONE





DARK OAK



CHALET LIGHT WALNUT PATAGONIA MARBLE



VENATO MARBLE




* To help you create a bespoke finish, Made to Measure doors are available in this range.

Made to Measure

Euro Matt Collection*













Profile Gloss Collection











Mala Gloss Collection















Mala Matt Collection

























Ainsdale Collection*

















Kirkham Collection*















Brompton Collection














Grained Collection

























Opaco Collection*



















Note: Colours are as accurate as the printing process allows, we recommend that you examine a physical swatch or sample before making your final choice. These can be requested via your retailer.



* To help you create a bespoke finish, Made to Measure doors are available in this range.

We have six cabinet colours to choose from, simply state on your order which you would prefer.



191 190

LochAnna Painted Collections Painted colours available



Durham*

A luxurious solid timber in-frame with beaded detailing on the inner door.



Faversham*

A striking and unique solid timber narrow framed shaker door, with an integrated handle.



Thistleton

A silky smooth painted door with a narrow shaker frame.



Georgian*

A solid timber ash painted door with a beaded frame.



Clarkwell*

A solid timber ash painted shaker.



Washington

A velvet smooth

painted shaker.

Elswick*

A rich solid timber narrow framed ash shaker door.



Profile

A smooth matt painted door with integrated j-handle.



Strato*

A classic Italian oak veneered slab door.



Hutton*

A solid timber ash inframe effect door with beaded detailing around the frame.



Rowan*

A distinctive solid timber ash door with square and concave beading around the frame.



Made to Measure

* To help you create a bespoke finish, Made to Measure doors are available in this range.









Have your kitchen painted in the colour you've always dreamed of. Simply provide us with a recognised colour reference and we'll do the rest! Ask your LochAnna Studio for further details.

Available in all of our painted collections.

FORM Door Selector

The door choice in LochAnna FORM has been carefully selected from the very best Italian and British manufacturers. We have chosen only the finest painted smooth gloss and matt finishes, complemented by a broad colour choice of solid timbers and veneered woodgrains. Consider your handleless rail colour and open shelving – mixing colour, texture and style will create a truly individual kitchen. Your designer will be happy to guide you through the process.



Mala Manufactured and painted in Italy – in a mix of gloss and matt finishes.





Eterna Made from 100% recycled material, the bold Eterna finishes make a statement.



matt taupe grey

ossido marrone

patagonia

marble





laguna dark oak





nero marble



A rich solid timber narrow framed shaker door, with a veneered centre panel.

Available in 33 stunning painted finishes or our Colour Match Service.

Note: As timber doors are made from a natural living material, some grain variation can be expected within products. This is normal and is considered to add an authentic look and feel to the products.



Strato A classic Italian veneered flat door - will work well alongside Mala.


Available in 33 painted finishes, our Colour Match Service or six natural stains*

Note: Strato is manufactured with an oak veneer. Veneers are randomly selected and as a consequence, each door will be different in grain structure and can have variation in colour when stained. There is a horizontal grain on the doors.











taupe

dust grey



graphite

stone

soft black

light grey

pebble grey

soot

atlantic

breeze








olive

thicket

mocha*



indigo



midnight

meadow

desert pink

bronze*

steel grey



heather green

auburn

mezzo*









brigade



cashmere



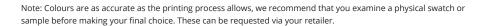
damson











chalet light

walnut



Proud to be Built in Great Britain

We go above and beyond to make sure that all of our kitchen ranges are innovative, flexible in design and provide choice for every customer taste, style and trend

We know that a kitchen not only has to look great, it also has to work well and last. We believe that we have covered everything – choice, flexibility and quality guarantees on every range

Our products, developed through years of experience by us and our partners, are amongst the best in the world with awards for production and quality





The kitchen has a lot to live up to ...

...a space to entertain, a place where meals are cooked or a point where busy families gather.

With 549 superb choices across our LochAnna and FORM true handleless ranges, plus an extensive selection of accessories to choose from, we can assist in crafting the perfect kitchen tailored to your lifestyle.



www.lochannakitchens.co.uk

